UNITED STATES PATENT AND TRADEMARK OFFICE



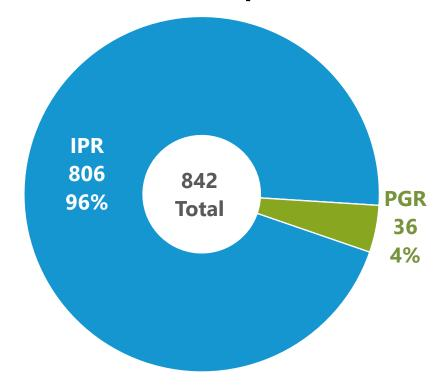
PTAB Trial Statistics April 2025 IPR, PGR

Patent Trial and Appeal Board



Petitions filed by trial type

(FY 25 through April: Oct. 1, 2024 to Apr. 30, 2025)

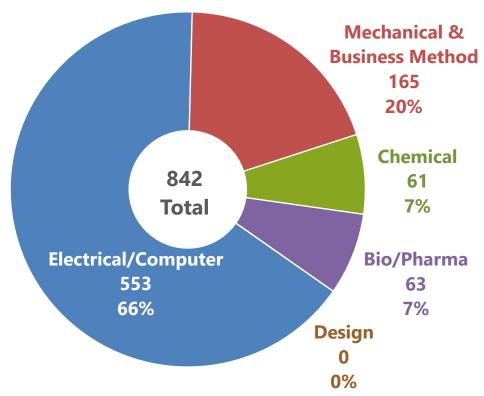






Petitions filed by technology

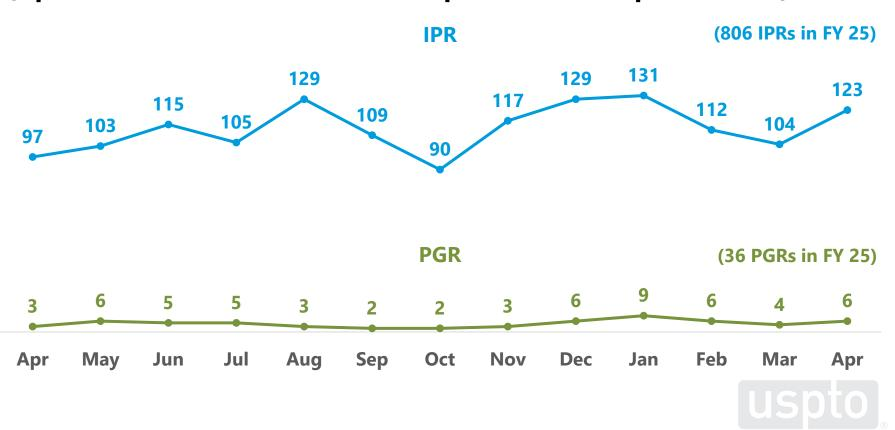
(FY 25 through April: Oct. 1, 2024 to Apr. 30, 2025)





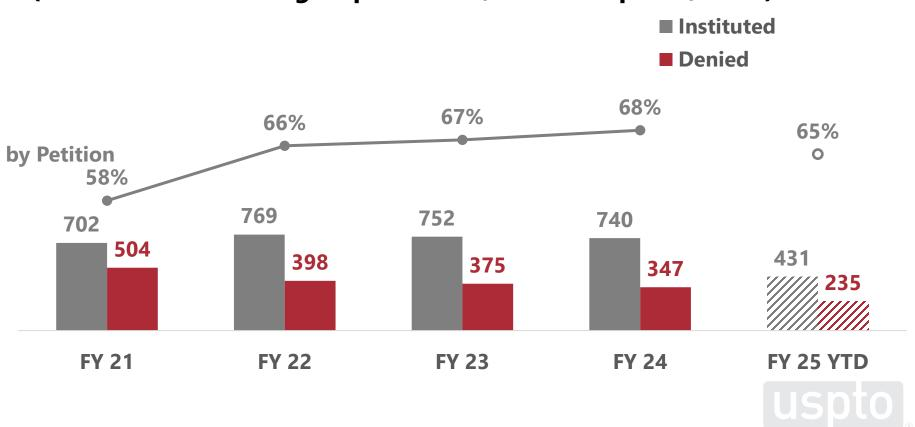
Petitions filed by month

(April 2025 and Prior 12 Months: Apr. 1, 2024 to Apr. 30, 2025)



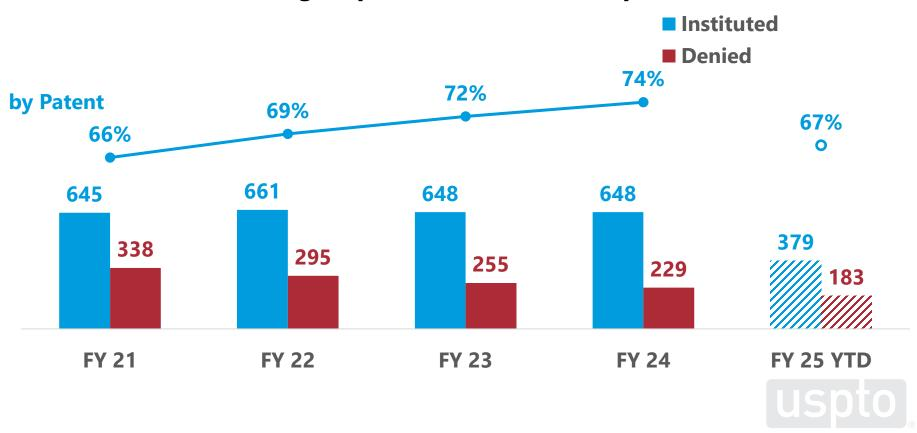
Institution rates by petition

(FY 21 to FY 25 through April: Oct. 1, 2020 to Apr. 30, 2025)



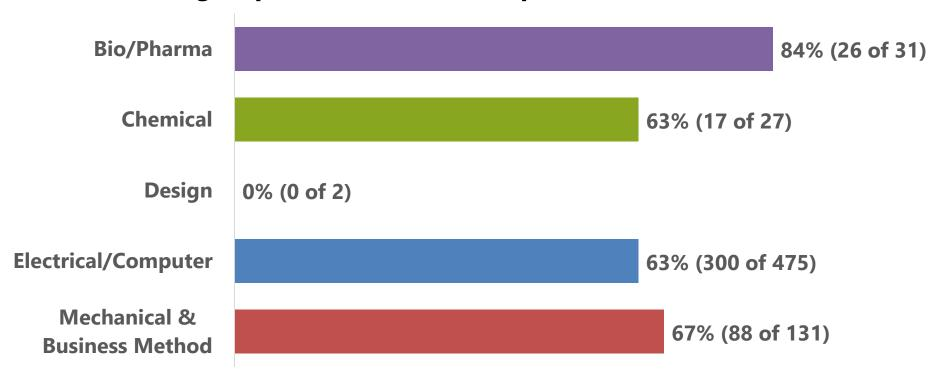
Institution rates by patent

(FY 21 to FY 25 through April: Oct. 1, 2020 to Apr. 30, 2025)



Institution rates by technology

(FY 25 through April: Oct. 1, 2024 to Apr. 30, 2025)



Institution rate for each technology is calculated by dividing petitions instituted by decisions on institution (i.e., petitions instituted plus petitions denied). The outcomes of decisions on institution responsive to requests for rehearing are excluded.



Settlements

(FY 21 to FY 25 through April: Oct. 1, 2020 to Apr. 30, 2025)

